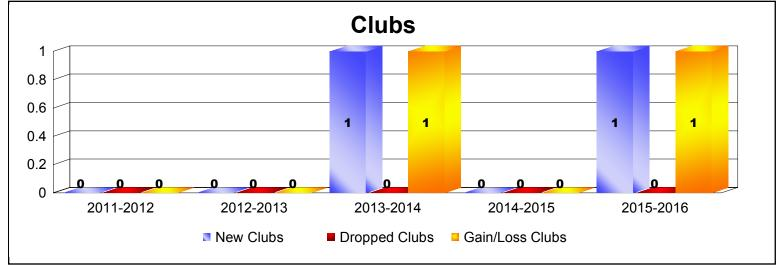
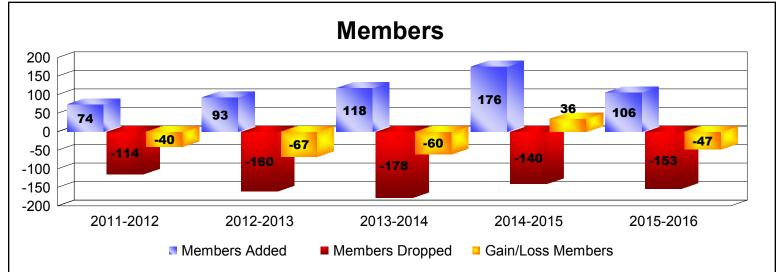
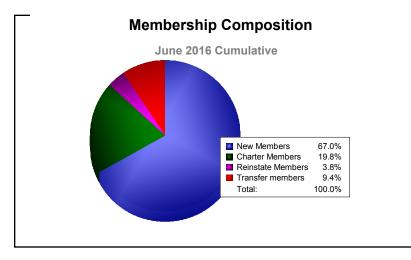
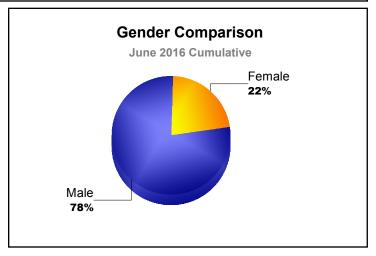
District 108TA3 As of June 2016 Cumulative

Year	New Clubs	Dropped Clubs	Gain/ Loss Clubs	New Members	Charter Members	Reinstate Members	Transfer Members	Total Member Added	Total Members Dropped	Gain/ Loss Members
2011-2012	0	0	0	65	0	6	3	74	-114	-40
2012-2013	0	0	0	87	0	3	3	93	-160	-67
2013-2014	1	0	1	80	26	8	4	118	-178	-60
2014-2015	0	0	0	143	0	15	18	176	-140	36
2015-2016	1	0	1	71	21	4	10	106	-153	-47
Average	0	0	0	89	9	7	8	113	-149	-36









MBR0065 Page 1 of 1 9/15/2016 10:42:36AM